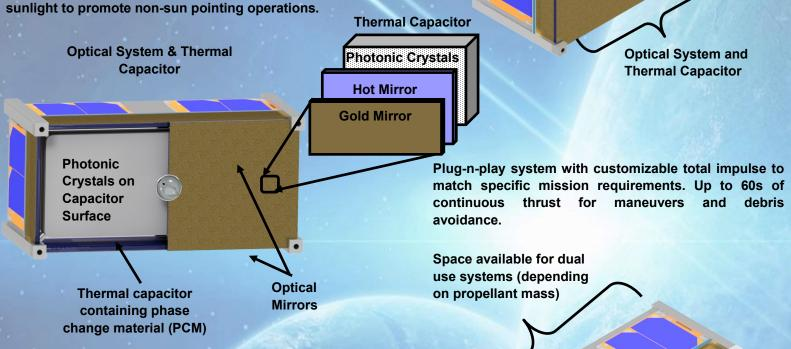
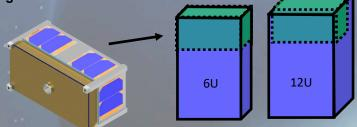
ThermaSat[™]

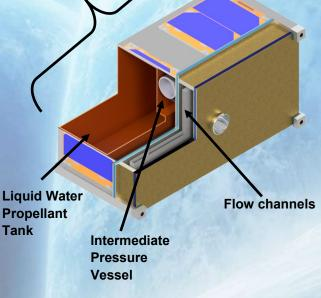
With support from the NSF, Howe Industries is developing the novel ThermaSat[™] propulsion system. This plug-n-play system uses water as a safe and non-explosive propellant, unpressurized at liftoff. Utilizing solar thermal propulsion, the compact and efficient capacitor heats water to steam to produce high thrust & total impulse. The advanced optical system allows for the thermal capacitor to charge through solar power alone with no protruding concentrators or power draw from the main bus. Additional solar panels, body mounted to the ThermaSat, provide auxiliary heating of the thermal capacitor when not directly incident to sunlight to promote non-sun pointing operations.



Solar Panels

ThermaSat can be sized from a 1U to 4U form factor. The compact 2U version supports a wide range of payloads and missions. The configuration, as shown, is well suited to a 6U, 7kg bus, providing 200 m/s of delta-V. With few moving parts, reliable propulsion can be provided for satellites with payloads exceeding 16U. ThermaSat is a cost effective solution to dramatically increase mission duration at any orbit. But ThermaSat can also sustain operations down into the lonosphere, with the attendant enhancement of mission objectives including higher resolution images, lower latency, and science data collection. In addition to station keeping, ThermaSat solves for collision avoidance, and precise deorbiting.





engineering@howeindustries.net

Version: TS.4-X

USTRIES

Support Structure

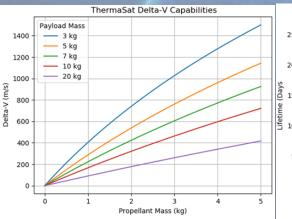
Nozzle

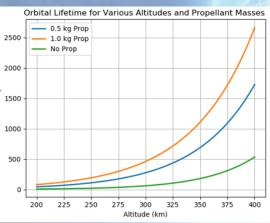
HOWE

ThermaSat

Attitude control is accomplished through the use of optional ACS cold-gas thrusters. While the high-temperature steam primary thruster is utilized for more demanding maneuvers. without requiring a power draw from the main bus. In the base configuration, room can be reserved for dual use systems including command and data handling, communications & antenna, ACS, an auxiliary battery and other control boards with decrease in delta-v. While the included, body mounted solar panels provide auxiliary heating, charging of the thermal capacitor is most effective when at 0 angle of incidence to sun. And though optimal performance occurs when capacitor is fully charged, the system is designed for excellent heat retention and is still operational even at lower temperatures.

	Comparison of CubeSat Propulsion Systems					
	Propulsion Type	Power from Spacecraft Bus	Typical I _{sp}	Typical Thrust	Propellant	Special Considerations
A THE A	Hall Effect	75-450W	700-1500s	4-33 mN	I, Xe, Kr, Ar, Ne	High power requirements, may require deployable solar array, low thrust
	Electric Plasma	20-60W	700s	0.25-0.65mN	CO ₂ , Ar, Xe, I	High power requirements, high pressure at launch, low thrust
	Electro Thermal	25-55W	175-185s	17 mN	NH ₃ , H ₂ O, N ₂	High power requirements, may require deployable solar array, green propellant
	Monopropellant	4.5-50W	214-230s	100-5000 mN	Hydrazine, AF-M315E	Traditionally uses hazard- ous fuels, recent green propellant
	Bi-propellant	25 W	285-310s	500-1500 mN	H ₂ , C ₂ H ₅ OH HTP, O ₂	Potentially hazardous fuels & complex mechanisms
	Cold Gas	0-1W	40-60s	53 mN	R134a, N ₂ , CO ₂	High pressures at launch, limited I _{sp}
	ThermaSat	0W (solar ther- mal) 2.3-4.6W (auxiliary power from unit)	>200s	>1000 mN	H₂O	Safe, green propellant, simple phase-change to steam, low pressure at launch, power neutral







SYSTEM POWER

Passive solar thermal charging to peak efficiency in just under a day

Advanced optical technology with photonic crystals

Thermal capacitor comprised of phase changing materials with exceptional heat retention

Power neutral, 0W power draw from main bus

2.3-4.6W electrical from included solar panels (for electromechanics, standby heating and satellite power reserve)

PROPULSION PERFORMANCE

>1040 K Peak operating temperature

>200 m/s for 7kg payload primary thruster

>200s I_{sp}

>1N nominal thrust

>1800N-s total impulse with 1kg H₂O propellant

130-60,000 mNs impulse bit

H₂O propellant, no explosive risk or high pressure containers, minimal RF interference

Thermally isolated from spacecraft bus

BASE SYSTEM

Compact, few moving parts

- No protruding concentrators
- 2U configuration
- 2445 g wet mass (~1kg of H₂O propellant)

4U of payload+bus volume

Applicable to 6U+ CubeSats

Available in 1U to 4U configurations

OPTIONAL

Scalable ΔV with increased propellant

Configurable for larger bus platforms

All-in-on option to co-locate non mission payload components including: command and data handling, communications & antenna, ACS, auxiliary battery, and other control boards.

www.thermasat.com

Dr. Troy Howe, CEO

engineering@howeindustries.net